

I. Program Contact Information

1. Please enter the contact information for the person completing this report:				
First Name:	Emily			
Last Name:	Justice			
County:	Contra Costa County			
LEA Name:	Contra Costa County Office of Education			
Cohort:	К			
Phone Number:	925-942-5328			
Email Address:	ejustice@cccoe.k12.ca.us			

### II. General Program Student Population Information

2. All of the following questions refer only to TUPE services during the 2018/19 school year.

year.								
GRADE:	6 <sup>th</sup>	7 <sup>th</sup>	8 <sup>th</sup>	9 <sup>th</sup>	10 <sup>th</sup>	11 <sup>th</sup>	12 <sup>th</sup>	NT
Number of Students enrolled in the TUPE Program Participating Schools	3163	3532	3298	3185	2955	3016	2985	688
Unduplicated Number of Students Participating in TUPE Service(s)								
Number of Students Receiving Only One TUPE Service								
Number of Students Receiving Multiple TUPE Services								

3. Has the grantee provided any TUPE services to K - 5th grade Students?

Total # of

Number of Students Receiving Only One TUPE Service				
Number of Students Receiving Multiple TUPE Services				

Cohorts K, L & M (Tier 2)

### 3. Has the grantee provided any TUPE services to K - 5th grade Students?

GRADE	Y/N	Total # of Unduplicated students	Funding Source
5 <sup>th</sup>			
4 <sup>th</sup>			
3 <sup>rd</sup>			
2 <sup>nd</sup>			
1 <sup>st</sup>			
к			

### III. Detailed Student Participation Information

4. Indicate which of the research-validated or evidence-based programs listed below were implemented under this grant during the school year by entering the numbers of students that received instruction for each program.	Number of Participating Students
Botvin's Life Skills Training	0
Keepin' It Real	0
Minnesota Smoking Prevention Program	0
Project Alert	1505
Project Northland	0
Project SUCCESS	0
Project TND (Toward No Drug Abuse)	20
Project TNT (Toward No Tobacco Use)	0
SPORT	0
Stanford Tobacco Prevention Program	0
State-Wide Indian Drug Prevention Program	0

Project TNT (Toward No Tobacco Use)
SPORT
Stanford Tobacco Prevention Program
State-Wide Indian Drug Prevention Program

4a. If a researched-validated or evidence-based program not listed in the table above was implemented, please specify the name of the program along with the number of participating students in the space below. (Please do not use acronyms)

<ol><li>Please provide an effectiveness rating for each one of the curricula that you have adopted, 5 being outstanding and 1 being insufficient.</li></ol>				
Botvin's Life Skills Training				
Keepin' It Real				
Minnesota Smoking Prevention Program				
Project Alert	4			
Project Northland				
Project SUCCESS				
Project TND (Toward No Drug Abuse)	4			
Project TNT (Toward No Tobacco Use)				
SPORT				
Stanford Tobacco Prevention Program	4			
State-Wide Indian Drug Prevention Program				
Other (listed in 4a)				

6. Which other curriculum-based programs (e.g., LEA adopted health curricula, lessons addressing specific populations, etc.) listed below were offered to students in the

SPORT
Stanford Tobacco Prevention Program
State-Wide Indian Drug Prevention Program
Other (listed in 4a)

6. Which other curriculum-based programs (e.g., LEA adopted health curricula, lessons addressing specific populations, etc.) listed below were offered to students in the general population during the school year? Provide the number of participating students for each program that was offered under this grant.

Other Curriculum-Based Programs	Number of Participating Students
Anti-Tobacco Media Blitz	0
Blowing Away Big Tobacco's Big Lies	0
Classroom Animation Studio Kit	0
Decisions for Health Series	0
Effective Youth and Adult Partnerships	0
Enough Snuff	0
Guiding Good Choices – Families That Care	0
Hands Off Tobacco! Series	0
Health and Wellness Series	0
Personal/Social Lessons: The Missing Link	0
Project ABCD (Analyze, Beware, Create, Disseminate)	0
Project ALIVE! (Arts Leading Into Vital Education)	0
Project SCAT (Schools and Communities Against Tobacco)	0
Something Stinks in Hollywood	0
Stay On Track Series	0
Teen Health Course Series	0
Teens Tackle Tobacco	125

Stay On Track Series
Teen Health Course Series
Teens Tackle Tobacco

6a. If a non-researched-validated, curriculum-based program not listed in the table above was offered, please specify the name of the program/strategy along with the number of participating students in the space below. (Please do not use acronyms)

7. Which of the non-curricula activities listed below were offered to students in the general population during the school year? Provide the number of participating students in the fields below for each activity that was offered under this grant.

Non-Curricula Activities	
Assembly Presentation	0
Law enforcement sting operations to monitor tobacco sales to minors (i.e., Stop Tobacco Access to Kids Enforcement (STAKE) Act or others)	0
Media Literacy and Youth Media Production to Counter the Influence of the Tobacco Industry	0
Youth Involvement in Anti-Tobacco Advocacy (i.e., Red Ribbon Week, Great American Smoke Out, World No Tobacco Day, Teens Kick Butts/Ash, Youth Quest, Tobacco & Hollywood Campaign, School-Wide Contest, Mission Possible)	10168
Tobacco use prevention Peer Educator	181
Tobacco use prevention focused Service-Learning Projects	0

7a. If you offered a non-curricula activity not listed in the table above, please specify the name of the activity along with the number of participating students in the space below.

(Please do not use acronyms)

TUPE Peer Educators lead school-wide events, such as Great American Smokeout, announcements, Kick Butts Day, contests, etc. They also plan and implement classroom presentations. This year, Peer Educators reached 2,084 of their peers through classroom presentations.



7b. If you selected "Assembly Presentation" as an activity, please specify the name(s) of the speaker(s) and program, and a brief description of the presentation in the space below. (Please do not use acronyms)

8. Which of the intervention programs listed below were offered during the school year? For each program offered provide the number of students, identified and served, under this grant.

Intervention Programs	Number of Students Referred for Intervention	Number of Students Received Service	Number of Students Completed Service
Brief Intervention	113	98	98
Craving Identification and Management (CIM)	0	0	0
Intervention with Teen Tobacco Users (TEG)	0	0	0
Project Life	0	0	0
Smokeless Schooldays Smokeless Saturday School	0	0	0
Tobacco-Free Generations	0	0	0

8a. If an intervention program not listed in the table above was offered, please specify the name of the program and the number of identified and served students.

(Please do not use acronyms)

Mt. Diablo Unified piloted a Saturday School for students caught with e-cigarettes on campus. The Saturday School was led by a science teacher and TUPE Site Coordinator. The 4-hour session included resources from the Stanford Tobacco Prevention Toolkit, and included information and activities on the topics of adolescent brain development, e-cigarettes, health effects, and alternatives. A total of 60 students attended the Saturday School sessions during the 2018-19 school year.

Which of the cessation services listed below were offered during the school year? For each program offered provide the number of students identified and served under this grant



Which of the cessation services listed below were offered during the school year? For each program offered provide the number of students identified and served under this grant.

Cessation Services	Number of Students Referred for Cessation	Number of Students Received Service	Number of Students Completed Service
Adolescent Smoking Cessation-Escaping Nicotine and Tobacco (ASCENT)	0	0	0
Enough Snuff: A Guide for Quitting Smokeless Tobacco	0	0	0
Helping Teens Stop Using Tobacco (TAP)	0	0	0
California Smoker's Helpline	0	0	0
Project EX: Teen Tobacco Use Cessation Program	0	0	0
Project N-O-T (Not on Tobacco)	0	0	0

<sup>9</sup>a. If a cessation program not listed in the table above was offered, please specify the name of the program along with the number of students identified to be served and the number of students served in the space below. (Please do not use acronyms)

10. How many parenting and/or pregnant minors were identified and served during the 2018/19 school year under this grant?



### 10. How many parenting and/or pregnant minors were identified and served during the 2018/19 school year under this grant?

	Number of Parenting and/or Pregnant Minors
Identified	30
Total Served	30
Served in school-based programs	30
Referred to county programs	0

### IV. Curriculum and Program Implementation

### 11. Indicate which programs were provided to students in the grades listed below. Check the appropriate boxes below for the 2018/19 school year. 6<sup>th</sup> 7<sup>th</sup> gth gth 12<sup>th</sup> GRADE: 10<sup>th</sup> 11<sup>th</sup> NT Research Validated or Evidence-based curricula-based programs Other Curricula-based programs Non-curricula activities Intervention programs Cessation programs



12.	Indicate which programs v	vere specifica	ally targeted	l to student	s in the prio	rity
	populations listed below.	Check the ap	propriate b	oxes below	for the 2018	3/19 school
	year.					

Priority Populations by Race & Ethnicity:	African American	American Indian or Alaska Native	Asian	Hispanic/ Latino	Pacific Islander
Research Validated or Evidence-based curricula-based programs					
Other Curricula-based programs					
Non-curricula activities					
Intervention programs	<b> </b>		<b>√</b>	✓	
Cessation programs	<b> </b>		<b>✓</b>	✓	

13.	. Indicate which programs were specifically targeted to students in the priority
	populations listed below (i.e.; a conscious decision was made to select or tailor programs to impact
	priority populations).

Check the appropriate boxes below for the 2018/19 school year.

Priority Populations by Other Categories	Low Socioeconomic Status (Free/reduced lunch program)	School Students	LGBTQ	Non Traditional Schools	Foster Youth	Homeless
Research Validated or Evidence-based curricula-based programs			<b>₹</b>	✓		
Other Curricula-based programs						
Non-curricula activities						
Intervention programs	<b>\</b>		<b>√</b>	<b>V</b>		
Cessation programs	<b>~</b>		<b>\</b>	<b>V</b>		



V. Staff, Parent, and Local Agency Engagement

14. Report the total number of classified and/or certificated staff trained in one or more of the areas listed in the table below. Then identify how many individuals received each type of training.

Training Type	Classified	Certificated
Total number of all staff in participating schools	n/a	n/a
Total number of staff receiving general tobacco use prevention training and TUPE program training	4	19
Total number of TUPE staff at participating schools	4	19
Total number of TUPE staff trained to deliver program curriculum	0	6
Total number of TUPE staff trained to deliver youth development strategies	4	19
Total number of TUPE staff trained to deliver intervention strategies	12	19
Total number of TUPE staff trained to deliver cessation strategies	0	0

14a. If staff were trained in areas not listed in the table above, please specify the type of training and how many classified and/or certificated staff were trained in the space below. (Please do not use acronyms)

E-cigarettes/vape pens - 10 classified; 211 certificated LGBTQ+ Inclusive Classrooms - 16 classified; 8 certificated Health Disparities/Menthol - 2 classified; 11 certificated



15. How many parents received general TUPE information during the school year under this grant, in terms of the following subcategories?	Number of Parents/Legal Guardians
Dangers of youth tobacco (including e-cigarettes and vaping) and marijuana use	482
Nicotine damage to youth brain development	482
Tobacco prohibition policy on school properties	482

15a. If parents received training other than general TUPE information, please specify in the space below the type of trainings or information they received and the number of parents participating in each activity.

### 16. Were the activities listed in the table below offered in collaboration or coordination with the four organization types shown?

Please type in a "Yes" or "No" for each activity and organization type.

Activities	Other Local Education Agency	Local public health agency	Local governmental agency	Local nongovernmental Organization (NGO)
Curriculum implementation	Yes	No	No	Yes
Youth Development activities	Yes	Yes	Yes	Yes
Cessation activities	Yes	No	No	Yes
Intervention activities	Yes	No	No	Yes
Local tobacco control coalition planning meetings	No	Yes	Yes	Yes
CA Friday Night Live Clubs	No	No	No	Yes

Intervention activities		
Local tobacco control coalition planning meetings		
CA Friday Night Live Clubs		

16a. If you answered "Yes" to any of the above, please provide the name of the Local Agencies you were in collaboration with. (*Please do not use acronyms*)

Districts: Mt. Diablo Unified and Pittsburg Unified School Districts; Mt. Diablo Unified Adult Education Public Health/Government: Local Lead Agency (LLA), Contra Costa County Public Health, Tobacco Prevention Project and the Contra Costa County Tobacco Prevention Coalition Non-Governmental Organizations: Center for Human Development, Contra Costa County Friday Night Live Partnership and Project SUCCESS; Bay Area Community Resources; Monument Impact

16b. If an activity other than those listed in the table above was offered, please specify the type of activity and if the activity was in collaboration with an LEA, a local public health agency, a local governmental agency, or a local non-governmental organization (NGO) in the space below. (Please do not use acronyms)

Healthy Stores for Health Communities Campaign (state-level train-the-trainer, local adult and youth trainings, store surveys), Local Lead Agency/Contra Costa Public Health; We co-coordinate our countywide CourAGE Youth Health Coalition with the Contra Costa County Friday Night Live Partnership (Center for Human Development); Parent education nights were coordinated with districts/schools and provided in partnership with local non-governmental organizations (Bay Area Community Resources, Center for Human Development), as well as local law enforcement agencies.

17. If you are the lead agency for a consortium, please list in the space provided below which districts in your consortium contributed to this report.

Mt. Diablo Unified School District Pittsburg Unified School District



18. CHKS Participation	Number of Schools
A. How many schools participate in this grant?	27
B. How many schools participated in CHKS in the 2015-16 academic year? (7/2015 to 6/2016)	22
C. How many schools participated in CHKS in the 2016-17 academic year?	5
D. How many schools participated in CHKS in the 2017-18 academic year?	26
E. How many schools participated in CHKS in the 2018-19 academic year?	0
F. How many schools did not participate in CHKS at the duration of the grant?	0

18a.. If the answer to question F is other than "0" or none, please identify each of the schools by CDS code, school, district, grantee CHKS implementation lead, justification of not completing CHKS as required, and projected CHKS completion date.

Critto do requirea, ara	a projection critical con	.p.e.a.eaaee	· <del>-</del>
CDS:	Grantee:		Projected Completion Date:
District:		School:	
Lead:		Justification:	
CDS:	Grantee:		Projected Completion Date:
District:		School:	
Lead:		Justification:	
CDS:	Grantee:	I	Projected Completion Date:
District:		School:	
Lead:		Justification:	
CDS:	Grantee:		Projected Completion Date:
District:		School:	
Lead:		Justification:	



**Grantee:** 

CDS:

### 2018/19 TUPE Annual Online Service Report Cohorts K, L & M (Tier 2)

**Projected Completion Date:** 

District:	School:
Lead:	Justification:

### Q1. Comments or Explanations (Optional)

### Q2. Comments or Explanations (Optional)

Non-traditional students are duplicated numbers since they are also tracked by grade level. Mt. Diablo Unified School District has a total of 660 non-traditional school students and Pittsburg Unified School District has a total of 218. We do we track individual students, unless they are participating in ongoing youth development or intervention/cessation. All numbers are included for specific strategies.



### Q3. Comments or Explanations (Optional)

While we are focused on grades 6-12, we did have an elementary school in one of the districts included in this grant who reached out for support regarding an e-cigarette confiscated on their school campus. We provided technical assistance to the principal, linking them to available resources. They ended up incorporating e-cigarette prevention education into their Red Ribbon Week activities. This site will also be a K-6 school next year, so we will be able to provide more direct support.

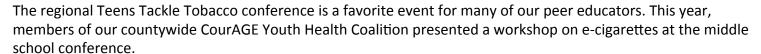
$\Omega$	Comments	or Evn	lanations	(Ontional)
Q4.	Comments	UI EXD	iaiiatioiis	lOblibiiaii

### Q5. Comments or Explanations (Optional)

Both programs are well received by students and teachers in participating districts. The fact that we have a highly qualified and experienced TUPE Curriculum Coordinator, who also implements both programs with our Court and Community Schools (Cohort M), is critical to providing the training and ongoing support for ALERT/TND teachers. Both programs would be a "5," if they included up-to-date information and reflected the diversity of our communities.



### Q6. Comments or Explanations (Optional)

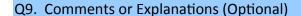


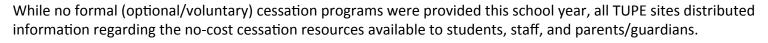
### Q7. Comments or Explanations (Optional)

### Q8. Comments or Explanations (Optional)

Across our county, we have seen an increase in the number of students caught on campus with e-cigarettes and, in turn, the number of students referred to intervention support has also increased. The 113 students referred this school year greatly exceeds the 20 referred and served during the 2017-18 school year.







Q10. Comments or Explanations (Optional)

Q11. Comments or Explanations (Optional)



Q12. Comments or Explanations (Op	าดทลม

### Q13. Comments or Explanations (Optional)

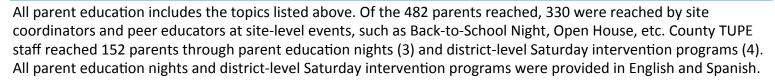
A local organization serving the LGBTQ community is an active member of our TUPE Collaborative, and provides annual trainings for school staff on LGBTQ+ inclusive classrooms and programs.

### Q14. Comments or Explanations (Optional)

The number of staff trained this school year is higher than the 2017-18 school year, especially on the topics of ecigarette/vape pen, LGBTQ, and health disparities/menthol.



215.	Comments of	r Expl	lanations (	(Optional)	ĺ
<b>~</b>			aa	Op 0.0.1.0.7	٨.



Q16. Comments or Explanations (Optional)

Q18. Comments or Explanations (Optional)

