1. Contact Information

Name:	Jo Fetterly			
LEA Name:	Alameda Unified	1		
Cohort:	E	Year: 201	2/13	
County:	Alameda	Phone:	510-748-4004	
Email:	jfetterly@alameda.k12.ca.us			

2. Which of the research-validated or evidence-based programs listed below were implemented?

Botvin's Life Skills Training	No
Keepin' It Real	No
Minnesota Smoking Prevention Program	No
Project Alert	Yes
Project Northland	No
Project SUCCESS	No
Project TND (Towards No Drug Abuse)	Yes
Project TNT (Towards No Tobacco Use)	Yes
SPORT	No
State-Wide Indian Drug Prevention Program	No

3. Comments pertaining to question 2 are located in the appendix. (Optional)

1. Contact Information

Name:	Janine Saunders		
LEA Name:	Alameda County	Office	of Education
Cohort:	F	Year:	2012/13
County:	Alameda	Phon	e:
Email:	jsaunders@acoe	.org	

2. Which of the research-validated or evidence-based programs listed below were implemented?

Botvin's Life Skills Training	No
Keepin' It Real	No
Minnesota Smoking Prevention Program	No
Project Alert	Yes
Project Northland	No
Project SUCCESS	No
Project TND (Towards No Drug Abuse)	Yes
Project TNT (Towards No Tobacco Use)	No
SPORT	No
State-Wide Indian Drug Prevention Program	No

3. Comments pertaining to question 2 are located in the appendix. (Optional)

1. Contact Information

Name:	Janine Saunders			
LEA Name:	Alameda County Office of Education			
Cohort:	G	Year: 20	012/13	
County:	Alameda	Phone:	510-670-4589	
Email:	jsaunders@acoe	e.org		

2. Which of the research-validated or evidence-based programs listed below were implemented?

Botvin's Life Skills Training	No
Keepin' It Real	No
Minnesota Smoking Prevention Program	No
Project Alert	Yes
Project Northland	No
Project SUCCESS	No
Project TND (Towards No Drug Abuse)	Yes
Project TNT (Towards No Tobacco Use)	No
SPORT	No
State-Wide Indian Drug Prevention Program	No

3. Comments pertaining to question 2 are located in the appendix. (Optional)

4.	Н	ny students p	er grade parti	icipated in the	e program/s i	dentified in question 2?
----	---	---------------	----------------	-----------------	---------------	--------------------------

Grade	Number of Projected Students	Number of Participating Students
Grade 6	0	0
Grade 7	518	430
Grade 8	502	328
Grade 9	200	170
Grade 10	200	151
Grade 11	125	100
Grade 12	125	100
Non Traditional	91	80
Grade Total	1,761	1,359

5. Com pertaining to question 4 are located in the appendix. (Optional)

6. W addre

, lessons

7. If a	offered,
pl	cipating
st	
none	

- 8. Comments pertaining to question 6 are located in the appendix. (Optional)
- 9. Which of the non-curricula activities (e.g., Teens Kick Butts, Teens Kick Ash, poster contests etc.) listed below were offered to students in the general population?

Number of ProjectedNumber ParticipProgram/Strategy NameStudentsStudentsStudents	ating
Great American Smoke Out 3,300 3,30	0
Red Ribbon Week (Tobacco focus)3,3003,30	0
Teens Kick Butts / Ash 0 0	
Schoolwide contests 0 0	
Tobacco & Hollywood Campaign00	
Mission Possible 0 0	
Youth Quest 0 0	
Assembly Speaker 0 0	

10. If a non-curricula activity not listed in the table above was offered, please specify the name of the activity along with the number of projected and participating students.

Approximately 60 students participated in an anti-tobacco poster contest.

11. If you selected *School-wide contest* as a non-curricular activity, indicate the name of the contest:

none

12. If you selected Assembly Speaker as a non-curricula activity, indicate the name of the speaker:

none

- 13. Comments pertaining to question 9 are located in the appendix. (Optional)
- 14. Which TUPE Specific Youth Development Activities (e.g., STAKE Act "stings", local community tobacco control ordinance development/enforcement, media literacy, media production to counter tobacco industry influence) were offered to students in the general population?

Program/Strategy Name	Number of Projected Students	Number of Actual Students
Youth Involvement in Stop Tobacco Access to Kids Enforcement (STAKE) Act	0	0
Other law enforcement sting operations to monitor tobacco sales to minors	0	0
Youth Involvement in Anti-tobacco Advocacy	300	300
Media Literacy and Youth Media Production to Counter the Influence of the Tobacco Industry	0	0
Tobacco use prevention Peer Educator	292	292
Tobacco use prevention focused Service-Learning Projects	0	0

15. If a TUPE Specific Youth Development activity not listed in the table above was offered, please specify the name of the activity along with the number of projected and participating students.

none

16. Comments pertaining to question 14 are located in the appendix. (Optional)

17. How many students from the following priority populations participated in one or more of the youth development strategies listed below during?

	Youth Involvement in Stop Tobacco Access to Kids Enforcement (STAKE) Act	Other law enforcement sting operations to monitor tobacco sales to minors	Youth Involvement in Anti- Tobacco Advocacy	Media Literacy and Youth Media Production to Counter the Influence of the Tobacco Industry	Tobacco use prevention Peer Educator	Tobacco use prevention focused Service- Learning Projects
American Indian or Alaska Native	0	0	0	0	0	0
Asian	0	0	16	215	215	0
Pacific Islander	0	0	0	5	5	0
Hispanic/ Latino	0	0	6	82	82	0
African American	0	0	3	47	47	0
Lesbian, Gay, Bisexual, Transgendered, & Questioning	0	0	0	10	8	0
Low Socio Economic Status	0	0	6	106	106	0

18. Comments pertaining to question 17 are located in the appendix. (Optional)

19. Which of the intervention programs listed below were offered? For each program offered provide the number of students, identified and served, under this grant.

Intervention Programs	Number of students identified	Number of students served
Craving Identification and Management (CIM)	0	0
Intervention with Teen Tobacco Users (TEG)	242	242
Project Life	0	0
Smokeless Schooldays: Smokeless Saturday School	0	0
Tobacco-Free Generations	0	0

20. If an intervention program not listed in the table above was offered, please specify the name of the program and the number of project and participating students.

none

21. Comments pertaining to question 19 are located in the appendix. (Optional)

22. How many students from the following priority populations participated in one or more of the intervention programs listed below?

	Craving Identification and Management (CIM)	Intervention with Teen Tobacco Users (TEG)	Project Life	Smokeless Schooldays Smokeless Saturday School	Tobacco- Free Generations
American Indian or Alaska Native	0	0	0	0	0
Asian	0	108	0	0	0
Pacific Islander	0	11	0	0	0
Hispanic/ Latino	0	70	0	0	0
African American	0	45	0	0	0
Lesbian, Gay, Bisexual, Transgendered, & Questioning	0	8	0	0	0
Low Socio Economic Status	0	48	0	0	0

23. Comments pertaining to question 22 are located in the appendix. (Optional)

24. Which of the cessation services listed below were offered during the 2012/13 school year? For each program offered provide the number of students identified and served

Cessation Programs	Number of students identified	Number of students served
Adolescent Smoking Cessation-Escaping Nicotine and Tobacco (ASCENT)	0	0
Enough Snuff: A Guide for Quitting Smokeless Tobacco	0	0
Helping Teens Stop Using Tobacco (TAP)	131	131
California Smoker's Helpline	0	0
Project EX: Teen Tobacco Use Cessation Program	0	0
Project N-O-T (Not on Tobacco)	0	0

25. If a cessation program not listed in the table above was offered, please specify the name of the program along with the number of students identified to be served and the number of students served in the space below. *(Please do not use acronyms)*

none

26. Comments pertaining to question 24 are located in the appendix. (Optional)

4. H ny students per grade participated in the program/s identified in question 2?

Grade	Number of Projected Students	Number of Participating Students
Grade 6		
Grade 7	2,550	2,295
Grade 8	2,550	2,040
Grade 9	2,800	2,520
Grade 10		
Grade 11		
Grade 12		
Non Traditional		
Grade Total	7,900	6,855

5. Com pertaining to question 4 are located in the appendix. (Optional)

6. W addre

, lessons

7. If a	offered,
pl	cipating
st	

- 8. Comments pertaining to question 6 are located in the appendix. (Optional)
- 9. Which of the non-curricula activities (e.g., Teens Kick Butts, Teens Kick Ash, poster contests etc.) listed below were offered to students in the general population?

Program/Strategy Name	Number of Projected Students	Number of Participating Students
Togram Stategy Tame	Students	Students
Great American Smoke Out	20,000	20,000
Red Ribbon Week (Tobacco focus)	5,000	5,000
Teens Kick Butts / Ash	5,000	2,000
Schoolwide contests		
Tobacco & Hollywood Campaign		
Mission Possible		
Youth Quest		
Assembly Speaker		

10. If a non-curricula activity not listed in the table above was offered, please specify the name of the activity along with the number of projected and participating students.

Countywide Public Service Announcement Contest 200 Tobacco Use Prevention Education Fair 12000

11. If you selected *School-wide contest* as a non-curricular activity, indicate the name of the contest:

12. If you selected Assembly Speaker as a non-curricula activity, indicate the name of the speaker:

- 13. Comments pertaining to question 9 are located in the appendix. (Optional)
- 14. Which TUPE Specific Youth Development Activities (e.g., STAKE Act "stings", local community tobacco control ordinance development/enforcement, media literacy, media production to counter tobacco industry influence) were offered to students in the general population?

Program/Strategy Name	Number of Projected Students	Number of Actual Students
Youth Involvement in Stop Tobacco Access to Kids Enforcement (STAKE) Act		
Other law enforcement sting operations to monitor tobacco sales to minors		
Youth Involvement in Anti-tobacco Advocacy		
Media Literacy and Youth Media Production to Counter the Influence of the Tobacco Industry		
Tobacco use prevention Peer Educator	200	400
Tobacco use prevention focused Service-Learning Projects		

15. If a TUPE Specific Youth Development activity not listed in the table above was offered, please specify the name of the activity along with the number of projected and participating students.

Teens Tackle Tobacco High School Conference I - 300 Teens Tackle Tobacco High School Conference II - 275 Teens Tackle Tobacco Middle School Conference - 300

- 16. Comments pertaining to question 14 are located in the appendix. (Optional)
- 17. How many students from the following priority populations participated in one or more of the youth development strategies listed below during?

	Youth Involvement in Stop Tobacco Access to Kids Enforcement (STAKE) Act	Other law enforcement sting operations to monitor tobacco sales to minors	Youth Involvement in Anti- Tobacco Advocacy	Media Literacy and Youth Media Production to Counter the Influence of the Tobacco Industry	Tobacco use prevention Peer Educator	Tobacco use prevention focused Service- Learning Projects
American Indian or Alaska Native						
Asian						
Pacific Islander						
Hispanic/ Latino						
African American						
Lesbian, Gay, Bisexual, Transgendered, & Questioning						
Low Socio Economic Status						

18. Comments pertaining to question 17 are located in the appendix. (Optional)

19. Which of the intervention programs listed below were offered? For each program offered provide the number of students, identified and served, under this grant.

Intervention Programs	Number of students identified	Number of students served
Craving Identification and Management (CIM)		
Intervention with Teen Tobacco Users (TEG)	250	300
Project Life		
Smokeless Schooldays: Smokeless Saturday School		
Tobacco-Free Generations		

20. If an intervention program not listed in the table above was offered, please specify the name of the program and the number of project and participating students.

21. Comments pertaining to question 19 are located in the appendix. (Optional)

22. How many students from the following priority populations participated in one or more of the intervention programs listed below?

	Craving Identification and Management (CIM)	Intervention with Teen Tobacco Users (TEG)	Project Life	Smokeless Schooldays Smokeless Saturday School	Tobacco- Free Generations
American Indian or Alaska Native					
Asian					
Pacific Islander					
Hispanic/ Latino					
African American					
Lesbian, Gay, Bisexual, Transgendered, & Questioning					
Low Socio Economic Status					

23. Comments pertaining to question 22 are located in the appendix. (Optional)

24. Which of the cessation services listed below were offered during the 2012/13 school year? For each program offered provide the number of students identified and served

Cessation Programs	Number of students identified	Number of students served
Adolescent Smoking Cessation-Escaping Nicotine and Tobacco (ASCENT)		
Enough Snuff: A Guide for Quitting Smokeless Tobacco	60	40
Helping Teens Stop Using Tobacco (TAP)	250	200
California Smoker's Helpline		
Project EX: Teen Tobacco Use Cessation Program		

Project N-O-T (Not on Tobacco)

25. If a cessation program not listed in the table above was offered, please specify the name of the program along with the number of students identified to be served and the number of students served in the space below. *(Please do not use acronyms)*

Teen Intervene Using Brief Intervention with Substance Using Adolescents 300

26. Comments pertaining to question 24 are located in the appendix. (Optional)

4.	Н	ny students pe	er grade part	icipated in t	he program/s	identified in question 2?
----	---	----------------	---------------	---------------	--------------	---------------------------

Grade	Number of Projected Students	Number of Participating Students
Grade 6	0	0
Grade 7	1,150	1,035
Grade 8	1,150	1,035
Grade 9	1,200	1,080
Grade 10	0	0
Grade 11	0	0
Grade 12	0	0
Non Traditional	3,500	3,150
Grade Total	7,000	6,300

5. Com pertaining to question 4 are located in the appendix. (Optional)

6. W addre

, lessons

7. If a	offered,
pl	cipating
st	

- 8. Comments pertaining to question 6 are located in the appendix. (Optional)
- 9. Which of the non-curricula activities (e.g., Teens Kick Butts, Teens Kick Ash, poster contests etc.) listed below were offered to students in the general population?

Program/Strategy Name	Number of Projected Students	Number of Participating Students
Great American Smoke Out	9,000	9,000
Red Ribbon Week (Tobacco focus)	0	900
Teens Kick Butts / Ash	0	0
Schoolwide contests	0	0
Tobacco & Hollywood Campaign	0	0
Mission Possible	0	0
Youth Quest	0	0
Assembly Speaker	0	0

10. If a non-curricula activity not listed in the table above was offered, please specify the name of the activity along with the number of projected and participating students.

11. If you selected *School-wide contest* as a non-curricular activity, indicate the name of the contest:

12. If you selected Assembly Speaker as a non-curricula activity, indicate the name of the speaker:

- 13. Comments pertaining to question 9 are located in the appendix. (Optional)
- 14. Which TUPE Specific Youth Development Activities (e.g., STAKE Act "stings", local community tobacco control ordinance development/enforcement, media literacy, media production to counter tobacco industry influence) were offered to students in the general population?

Program/Strategy Name	Number of Projected Students	Number of Actual Students
Youth Involvement in Stop Tobacco Access to Kids Enforcement (STAKE) Act	0	0
Other law enforcement sting operations to monitor tobacco sales to minors	0	0
Youth Involvement in Anti-tobacco Advocacy	0	0
Media Literacy and Youth Media Production to Counter the Influence of the Tobacco Industry	200	200
Tobacco use prevention Peer Educator	60	90
Tobacco use prevention focused Service-Learning Projects	0	0

15. If a TUPE Specific Youth Development activity not listed in the table above was offered, please specify the name of the activity along with the number of projected and participating students.

- 16. Comments pertaining to question 14 are located in the appendix. (Optional)
- 17. How many students from the following priority populations participated in one or more of the youth development strategies listed below during?

	Youth Involvement in Stop Tobacco Access to Kids Enforcement (STAKE) Act	Other law enforcement sting operations to monitor tobacco sales to minors	Youth Involvement in Anti- Tobacco Advocacy	Media Literacy and Youth Media Production to Counter the Influence of the Tobacco Industry	Tobacco use prevention Peer Educator	Tobacco use prevention focused Service- Learning Projects
American Indian or Alaska Native						
Asian						
Pacific Islander						
Hispanic/ Latino						
African American						
Lesbian, Gay, Bisexual, Transgendered, & Questioning						
Low Socio Economic Status						

18. Comments pertaining to question 17 are located in the appendix. (Optional)

19. Which of the intervention programs listed below were offered? For each program offered provide the number of students, identified and served, under this grant.

Intervention Programs	Number of students identified	Number of students served
Craving Identification and Management (CIM)	0	0
Intervention with Teen Tobacco Users (TEG)	200	180
Project Life	0	0
Smokeless Schooldays: Smokeless Saturday School	0	0
Tobacco-Free Generations	0	0

20. If an intervention program not listed in the table above was offered, please specify the name of the program and the number of project and participating students.

21. Comments pertaining to question 19 are located in the appendix. (Optional)

22. How many students from the following priority populations participated in one or more of the intervention programs listed below?

	Craving Identification and Management (CIM)	Intervention with Teen Tobacco Users (TEG)	Project Life	Smokeless Schooldays Smokeless Saturday School	Tobacco- Free Generations
American Indian or Alaska Native					
Asian					
Pacific Islander					
Hispanic/ Latino					
African American					
Lesbian, Gay, Bisexual, Transgendered, & Questioning					
Low Socio Economic Status					

23. Comments pertaining to question 22 are located in the appendix. (Optional)

24. Which of the cessation services listed below were offered during the 2012/13 school year? For each program offered provide the number of students identified and served

Cessation Programs	Number of students identified	Number of students served
Adolescent Smoking Cessation-Escaping Nicotine and Tobacco (ASCENT)	0	0
Enough Snuff: A Guide for Quitting Smokeless Tobacco	0	0
Helping Teens Stop Using Tobacco (TAP)	200	225
California Smoker's Helpline	0	0
Project EX: Teen Tobacco Use Cessation Program	0	0
Project N-O-T (Not on Tobacco)	0	0

25. If a cessation program not listed in the table above was offered, please specify the name of the program along with the number of students identified to be served and the number of students served in the space below. *(Please do not use acronyms)*

26. Comments pertaining to question 24 are located in the appendix. (Optional)

27. How many students from the following priority populations participated in one or more of the cessation
services listed below?

	Adolescent Smoking Cessation- Escaping Nicotine and Tobacco (ASCENT)	Enough Snuff: A Guide for Quitting Smokeless Tobacco	Helping Teens Stop Using Tobacco (TAP)	California Smoker's Helpline	Project EX: Teen Tobacco Use Cessation Program	Project N-O-T (Not on Tobacco)
American Indian or Alaska Native	0	0	0	0	0	0
Asian	0	0	68	0	0	0
Pacific Islander	0	0	0	0	0	0
Hispanic/ Latino	0	0	32	0	0	0
African American	0	0	28	0	0	0
Lesbian, Gay, Bisexual, Transgendered, & Questioning	0	0	3	0	0	0
Low Socio Economic Status	0	0	26	0	0	0

28. Comments pertaining to question 27 are located in the appendix. (Optional)

29. How many parenting and/or pregnant minors were identified and served?

Category	Number of students
Number of parenting and/or pregnant minors identified	12
Number of parenting and/or pregnant minors served	12
Number of parenting and/or pregnant minors in school based programs	12
Number of parenting and/or pregnant minors referred to community program	ns 0

30. Comments pertaining to question 29 are located in the appendix. (Optional)


31. How many classified and/or certificated staff were trained in the areas listed below?

Training Type	Classified	Certificated
Trained to deliver program curriculum	0	0
Trained to deliver youth development strategies	0	0
Trained to deliver intervention strategies	36	72
Trained to deliver cessation strategies	0	0
General TUPE information	350	750

32. If staff were trained in areas not listed in the table above please specify the type of training and how many classified and/or certificated staff were trained in the box below.

none

- 33. Comments pertaining to question 31 are located in the appendix. (Optional)
- 34. How many parents received general TUPE information during the 2012/13 school year under this grant?



35. If parents received training other than general TUPE information, please specify in the space below the type of trainings or information they received and the number of parents participating in each activity.

none

36. Comments pertaining to questions 34 are located in the appendix. (Optional)

37. Were the activities listed in the table below offered in collaboration or coordination with LEAs, community agencies or other organizations?

Activity Type	Local Education Agency	Local public health agency	Local governmental agency	Local non-governmental organization
Curriculum Implementation	0	0	0	0
Youth Development activities	0	25	0	0
Cessation activities	0	0	0	0
Intervention activities	0	0	0	0
Local tobacco control coalition planning meetings	0	0	0	0

38. If an activity other than those listed in the table above was offered, please specify the type of activity and if the activity was in collaboration with an LEA, community agency, local coalitions, or another agency.

none

39. Comments pertaining to question 37 are located in the appendix. (Optional)

27. How many students from the following priority populations participated in one or more of the cessation services listed below?

	Adolescent Smoking Cessation- Escaping Nicotine and Tobacco (ASCENT)	Enough Snuff: A Guide for Quitting Smokeless Tobacco	Helping Teens Stop Using Tobacco (TAP)	California Smoker's Helpline	Project EX: Teen Tobacco Use Cessation Program	Project N-O-T (Not on Tobacco)
American Indian or Alaska Native	•					
Alaska Ivative						
Asian						
Pacific						
Islander						
Hispanic/						
Latino						
 African						
American						
Lesbian, Gay,						
Bisexual,						
Transgendered, &						
Questioning						
 Low Socio						
Economic						
Status						

28. Comments pertaining to question 27 are located in the appendix. (Optional)

29. How many parenting and/or pregnant minors were identified and served?

Category	Number of students
Number of parenting and/or pregnant minors identified	0
Number of parenting and/or pregnant minors served	0
Number of parenting and/or pregnant minors in school based programs	0
Number of parenting and/or pregnant minors referred to community program	ns O


30. Comments pertaining to question 29 are located in the appendix. (Optional)

31. How many classified and/or certificated staff were trained in the areas listed below?

Training Type	Classified	Certificated
Trained to deliver program curriculum	5	10
Trained to deliver youth development strategies	5	40
Trained to deliver intervention strategies		
Trained to deliver cessation strategies		
General TUPE information		

32. If staff were trained in areas not listed in the table above please specify the type of training and how many classified and/or certificated staff were trained in the box below.

- 33. Comments pertaining to question 31 are located in the appendix. (Optional)
- 34. How many parents received general TUPE information during the 2012/13 school year under this grant?



35. If parents received training other than general TUPE information, please specify in the space below the type of trainings or information they received and the number of parents participating in each activity.

36. Comments pertaining to questions 34 are located in the appendix. (Optional)

37. Were the activities listed in the table below offered in collaboration or coordination with LEAs, community agencies or other organizations?

Activity Type	Local Education Agency	Local public health agency	Local governmental agency	Local non-governmental organization
Curriculum Implementation	Yes	No	No	No
Youth Development activities	Yes	Yes	No	NO
Cessation activities	Yes	Yes	No	No
Intervention activities	Yes	Yes	No	No
Local tobacco control coalition planning meetings	No	Yes	Yes	Yes

38. If an activity other than those listed in the table above was offered, please specify the type of activity and if the activity was in collaboration with an LEA, community agency, local coalitions, or another agency.

39. Comments pertaining to question 37 are located in the appendix. (Optional)

27. How many students from the following priority populations participated in one or more of the cessation services listed below?

	Adolescent Smoking Cessation- Escaping Nicotine and Tobacco (ASCENT)	Enough Snuff: A Guide for Quitting Smokeless Tobacco	Helping Teens Stop Using Tobacco (TAP)	California Smoker's Helpline	Project EX: Teen Tobacco Use Cessation Program	Project N-O-T (Not on Tobacco)
American Indian o Alaska Native	r					
Asian						
Pacific Islander						
Hispanic/ Latino						
African American						
Lesbian, Gay, Bisexual, Transgendered, & Questioning						
Low Socio Economic Status						

28. Comments pertaining to question 27 are located in the appendix. (Optional)

29. How many parenting and/or pregnant minors were identified and served?

Category	Number of students
Number of parenting and/or pregnant minors identified	0
Number of parenting and/or pregnant minors served	0
Number of parenting and/or pregnant minors in school based program	ms 0
Number of parenting and/or pregnant minors referred to community	programs 0


30. Comments pertaining to question 29 are located in the appendix. (Optional)

31. How many classified and/or certificated staff were trained in the areas listed below?

Training Type	Classified	Certificated
Trained to deliver program curriculum	2	8
Trained to deliver youth development strategies	2	12
Trained to deliver intervention strategies	0	0
Trained to deliver cessation strategies	0	0
General TUPE information	0	0

32. If staff were trained in areas not listed in the table above please specify the type of training and how many classified and/or certificated staff were trained in the box below.

- 33. Comments pertaining to question 31 are located in the appendix. (Optional)
- 34. How many parents received general TUPE information during the 2012/13 school year under this grant?



35. If parents received training other than general TUPE information, please specify in the space below the type of trainings or information they received and the number of parents participating in each activity.

Parents received information at Saturday Parent Forum

36. Comments pertaining to questions 34 are located in the appendix. (Optional)

37. Were the activities listed in the table below offered in collaboration or coordination with LEAs, community agencies or other organizations?

Activity Type	Local Education Agency	Local public health agency	Local governmental agency	Local non-governmental organization
Curriculum Implementation	Yes	No	No	Yes
Youth Development activities	Yes	Yes	No	Yes
Cessation activities	Yes	Yes	No	No
Intervention activities	Yes	Yes	No	No
Local tobacco control coalition planning meetings	No	Yes	Yes	Yes

38. If an activity other than those listed in the table above was offered, please specify the type of activity and if the activity was in collaboration with an LEA, community agency, local coalitions, or another agency.

39. Comments pertaining to question 37 are located in the appendix. (Optional)

Comments regarding question 2:

none

Comments regarding question 4:

none

Comments regarding question 6:

Comments regarding question 9:

none

Comments regarding question 14:

none

Comments regarding question 17:

Comments regarding question 19:

none

Comments regarding question 22:

none

Comments regarding question 24:

Comments regarding question 27:

none

Comments regarding question 29:

none

Comments regarding question 31:

Comments regarding question 34:

none

Comments regarding question 37:

Comments regarding question 2:

Comments regarding question 4:

Comments regarding question 6:

Comments regarding question 9:

Comments regarding question 14:

Comments regarding question 17:

Comments regarding question 19:

Comments regarding question 22:

Comments regarding question 24:

Comments regarding question 27:

Comments regarding question 29:

Comments regarding question 31:

Comments regarding question 34:

Comments regarding question 37:

Comments regarding question 2:

Comments regarding question 4:

Comments regarding question 6:

Comments regarding question 9:

Comments regarding question 14:

Comments regarding question 17:

We did not collect this data in 2012/13

Comments regarding question 19:

Comments regarding question 22:

We did not collect this data in 2012/13

Comments regarding question 24:

Comments regarding question 27:

We did not collect this data in 2012/13

Comments regarding question 29:

Comments regarding question 31:

Comments regarding question 34:

Comments regarding question 37: